## White Custom Professional Kiosk

Doublewide, Customizable, Up to 400 Keys

The White Custom Professional Kiosk is made to accommodate more staff, offer more storage, and hold up to 400 keys. This large portable valet podium lets you choose panels that can be interchanged and customized to create a unique look that matches decor and/or branding.

PANELS – 800+ laminate looks include fabric, stone, patterns, wood and more. Panels can also be produced with custom artwork. Laminate materials need to be fully protected from outdoor elements.

A tip box is also included in the right drawer.

Please note the White Custom Professional Kiosk should never be left unattended. We do not recommend this to be used outdoors unprotected

### **Basic Features**

- Kick plate that conceals casters
- 0-400 Key Capacity
- Double wide (53" total width)
- Tip box installed
- Scratch-resistant textured white finish
- Key hooks w/ black, screen printed numbers
- Corrosion-resistant hardware (zinc-coated)
- Brushed stainless steel working surface
- Umbrella Holder
- 2 Locking, 2 non-locking Heavy-duty casters
- 4 Metal slam-action locks w/ 2 keys
- Tip Slot
- White acrylic panels
- Electronics Ready
- Replaceable parts
- Arrives fully assembled
- Manufacturer's Warranty

*Dimensions:* 53"W x 28"D x 49"H

Weight: 350 lbs

## **Interior Upgrades**

Door Lock Schlage Keypad Lock + \$750.00

### Key hooks

200 + \$120.00 300 + \$240.00 400 + \$360.00

### Miscellaneous

Long Shelf + \$65.00

### **Exterior Upgrades**

Counter Trim Color: Stainless or White

Curved Counter + \$75.00

Laminate Panels + \$325.00

LED Kit (No Battery) + \$160.00 LED Kit + \$435.00



#### **Artwork Upgrades**

Vinyl Print	+ from \$350.00
LED Sign	\$1,350.00

### Accessories

USB Charging Station + \$50.00
Portable Power Station + \$399.00
Podium Cover + \$95.00
Heavy Duty Podium Cover + \$160.00
Valet Umbrella + \$255.00
Valet Flap Umbrella + \$300.00
Key Fob Pouch + \$35/ pack of 10
Key Fob Pouch - RFID Protection + \$25 / pack of 5



# THE VALET SPOT

## White Custom Professional Kiosk in Glacier Quartzite Laminate Panels



### **Laminate Options**



Jubilee Oak





French Pear



Ashbee Oak



White Driftwood



Pine

**Brazilian Grey** 


Beachwalk



**Glacier Quartzite** 

More laminate options available at Wilsonart. Contact us for Pricing, Availability and Delivery Times.

# 



Updated: February 2025

# THE VALETSPOT $^{\scriptscriptstyle \mathsf{M}}$

## Also available in Black



## **LED Sign for Custom Professional Kiosk**

Our LED signs are comprised of clear acrylic with three types of design application: Laser-cut laminate, Etched acrylic, and Printed acrylic. The design application will ultimately be determined by the complexity of the logo provided.

Choose from Black, White, or Milwaukee JCT Oxide for the sign laminate.



Laser-cut laminate

Best for simple designs with thicker linework in one or two colors.



**Etched acrylic** 

Best for more complex logos with fine



**Printed acrylic** 

Best for multicolored logos and use with or without LEDs.



linework – can be mixed with laser-cut v portions to increase visibility and add visual interest.

The strong, professional look of the custom LED backlit sign is enhanced when the sign is mounted to your Custom Professional Kiosk with 1.5" silver stand-offs. The look is completed with remote-controlled, color-changing LED lighting that creates a "halo" effect on your sign.

The LED kit is powered by a rechargeable cordless battery system with an 8-hour charge cycle. If you need to light up the station for longer than 8 hours, it can be plugged directly into an electrical outlet. The LED kit also comes with a remote operated controller which has multiple speed, brightness, and color settings.

### **LED Kit includes**

- 8 Color options: Red, Orange, Yellow, Blue, Cyan, Purple, White Green
- Waterproof LED strips with multiple color options
- Sealed, 8 hour rechargeable battery w/ power supply
- Easy-to-use controller and remote

Available only on Custom Professional Kiosk Sign sizing: 16"x24"

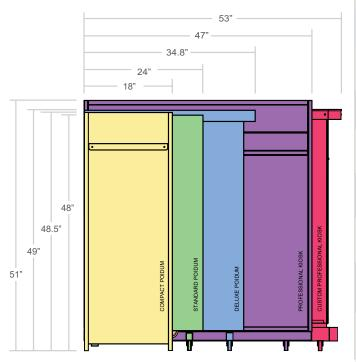


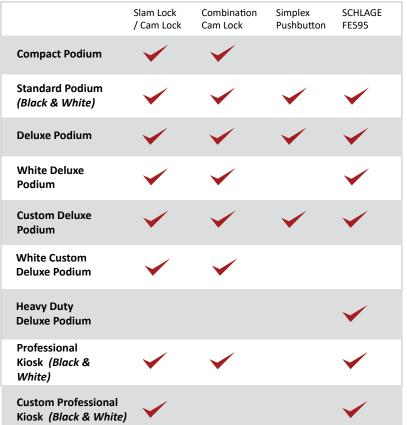




Don't want it backlit? Ask us for pricing on a sign without LEDs.

# 







# Slam Lock

Standard lock with key. Locks automatically when door is closed. Reliable, fast and secure.



# Simplex Pushbutton Combination Lock

Keyless entry. Push in the combination to access. Locks automatically when door is closed. Fast keyless entry, resettable combination, no keys to manage.



# Combination Cam Lock

Access with the master key or dial in the 4 digit combination. Must be manually locked and does not have the ability to be "slam locked". Resettable combination



# SCHLAGE FE595 Keypad Entry

Convenient and secure keyless access which locks automatically when door is shut. Program up 19 user codes to fit your security needs. Battery operated key pad lights up for visibility at night. 3 year battery life.



# Key Cam Lock

Cam lock needs to be manually locked. Option for keyed alike and keyed different.